International Migration in the Russian Federation

Sergey V. Ryazantsev Leonid L. Rybakovsky

Social Demography Department of the Socio-Political Research Institute of the Russian Academy of Sciences, Moscow

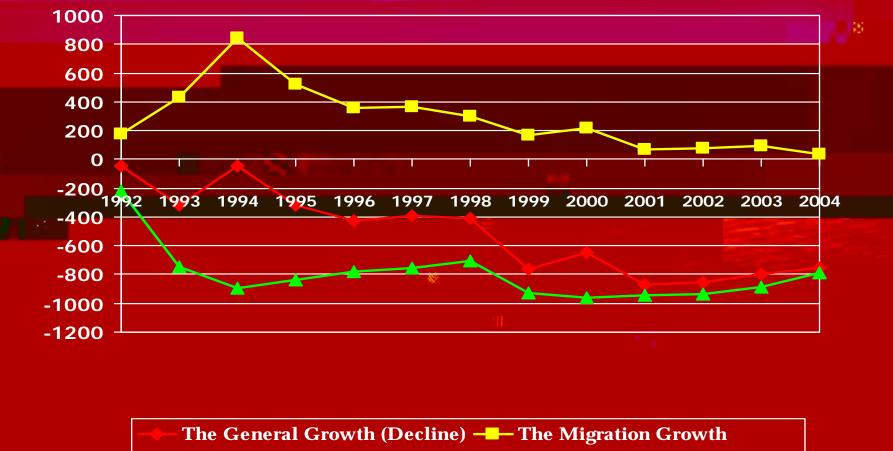
> <u>www.ispr.ru</u> E-mail: riazan@mail.ru

The Dynamics of the Population Size in the Russian Federation in 1991-2004, *thousands*



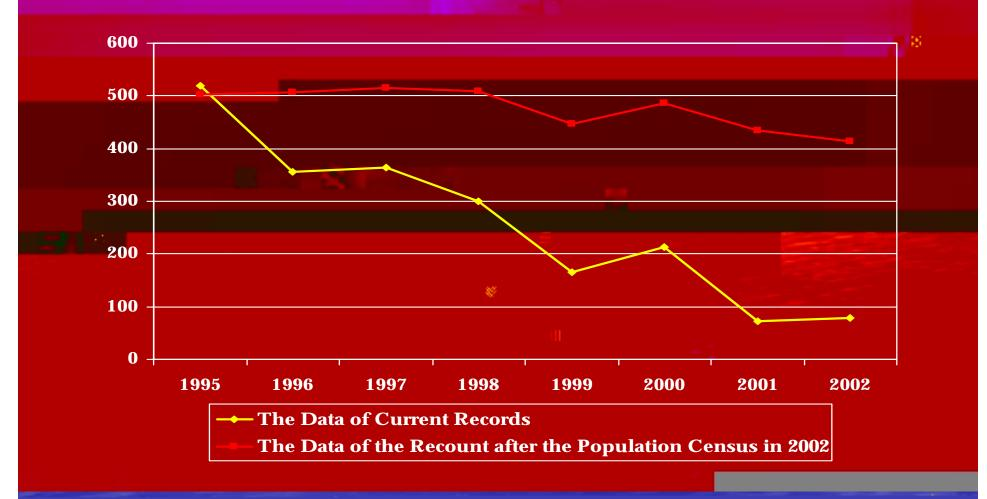
The data on 2003 and 2004 were corrected by the national statistics after the population census in 2002 (the unregisted migrants were take into account)

The Correlation of the Indices of the General Growth (Decline) and the Migration and Natural Growth (Decline) of the Population in the Russian Federation in 1992-2004, *thousands*

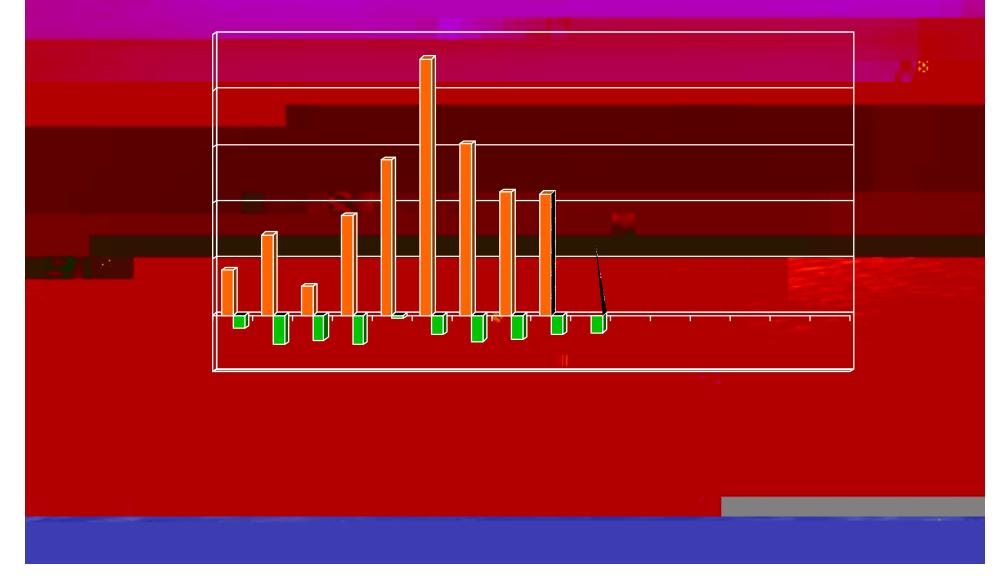


The Natual Growth (Decline)

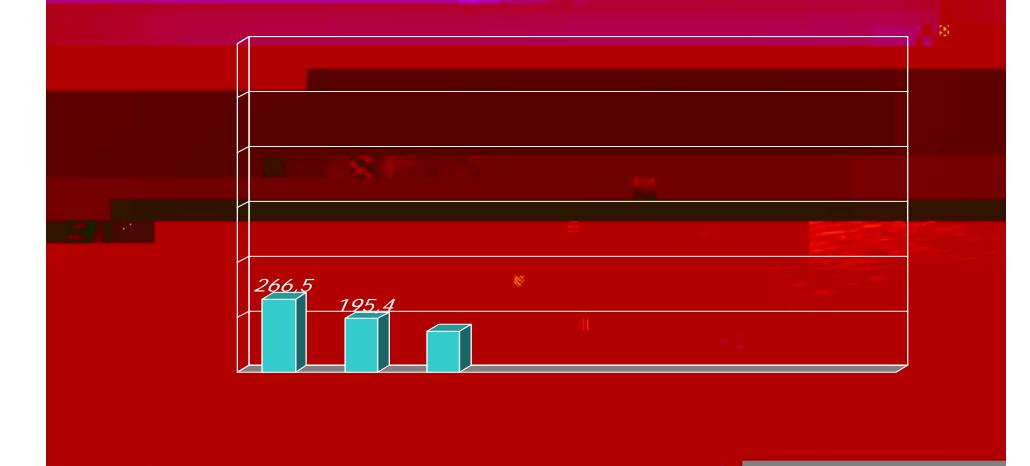
Migration for the permanent residence. Migration Growth of Russia in the International Migration in 1995-2002 According to the Current Record, *thousands*



Migration for Permanent Residence. Migration Growth of Russia in the Exchange with the CIS Countries and Other States, *thousands*



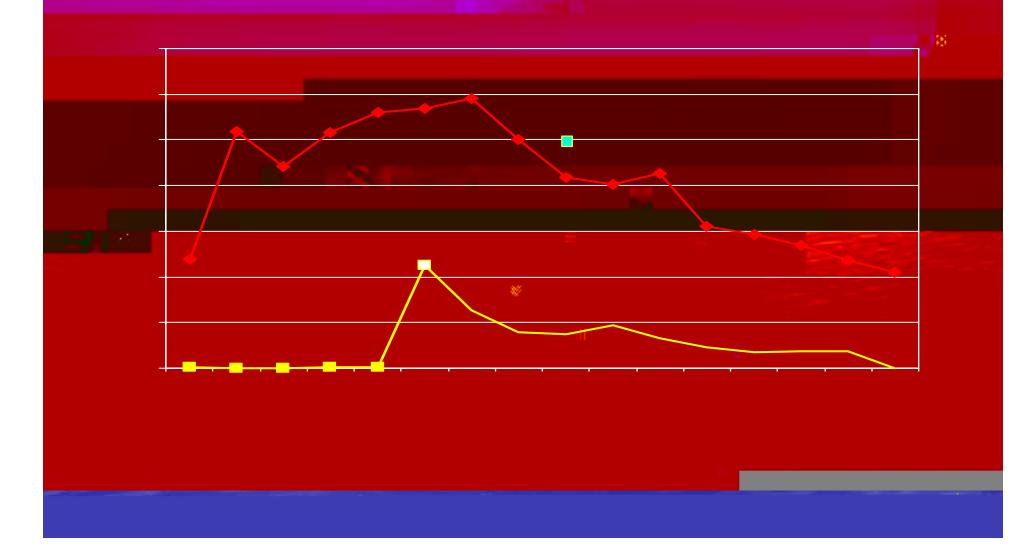
Migration for permanent residence. The Net Migration of Russia with the CIS Countries and the Baltic States in the Category of Able-Bodied Migrants, *thousands*



Migration for Permanent Residence. Migration Potential for Russia in the CIS Countries and the Baltic States, *thousands*

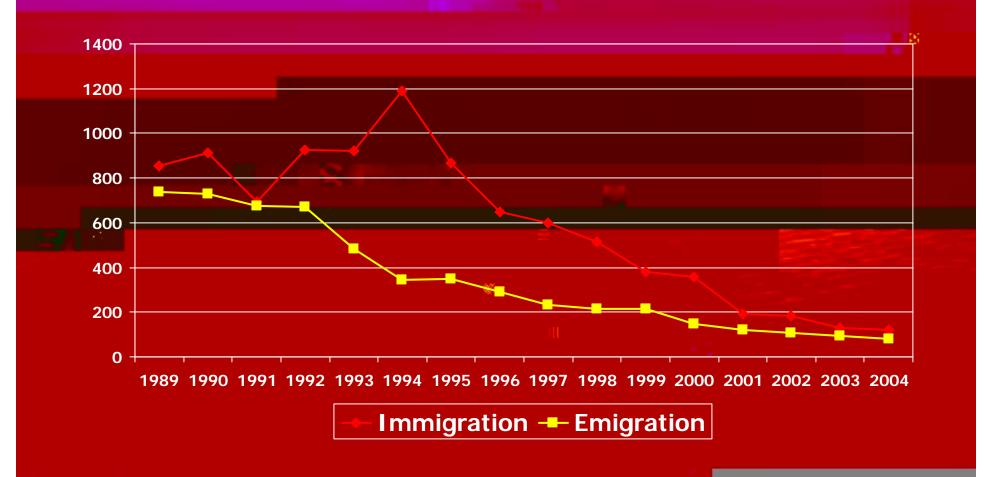
Country	Migration Potential for Russia	%
Total	3.000-4.000	100,0
Kazakhstan	1.000	25,0-33,0
Central Asia	500	12,5-17,0
Georgia, Azerbaijan, Armenia	100-150	3,5-3,8
TheUkraine	600-700	17,5-20,0
Moldova	100	3,5
The Baltic States		
Belarus		

Migration for permanent residence. Migration Exchange of Russia with Other Countries ("The Old Abroad"), *thousands*

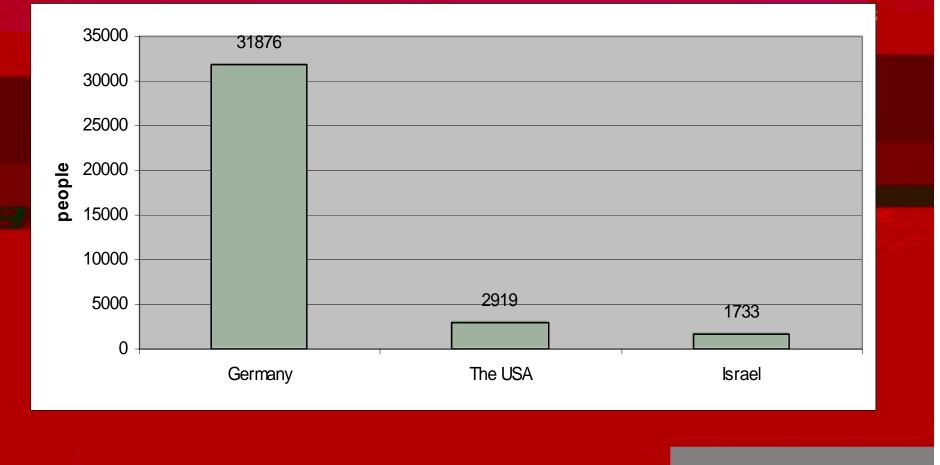


Migration for Permanent Residence.

The Basic Parameters of the International Migration in Russia in 1989-2004, *thousands*

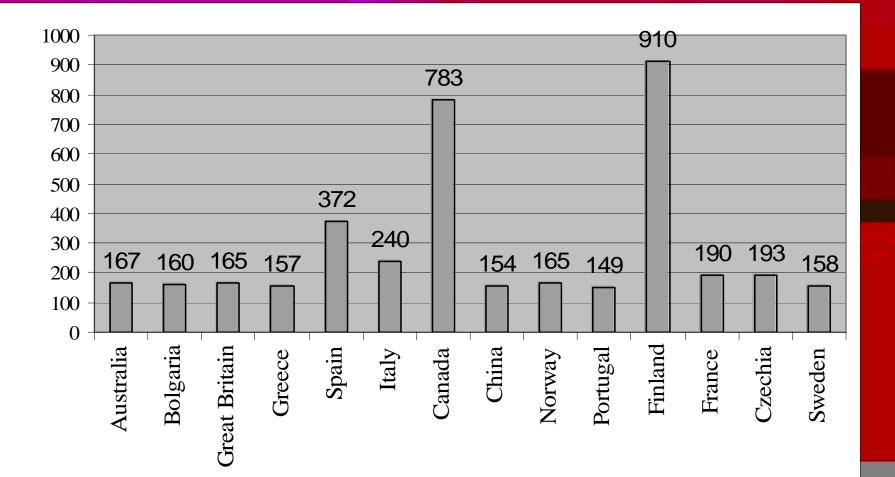


Migration for permanent residence. The Basic Countries of Emigration from Russia in 2004, people



Migration for permanent residence.

Other Countries of Emigration from Russia in 2004, people



"Baby-business" in Russia

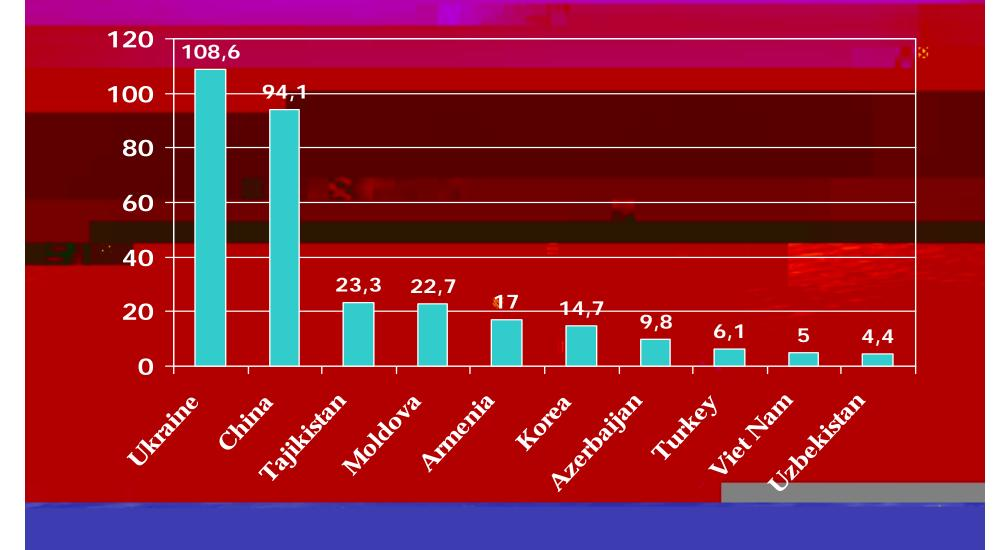
Every year approximately 4 - 5 thousand Russian children are legally adopted by foreigners and are taken out of Russia.

In 2004 this figure was 6.5 thousand Russian children.

In total 60 thousand children were adopted and taken out of Russia by foreigners during the last ten years, including 40 thousand taken out by the USA citizens.



Temporary Labour Migration. The Legal Labour Migration to Russia in 2004, *thousand*



Temporary Labour Migration.

The Number of Labour Migrants from the CIS Countries



Temporary Labour Migration.

The Sums of Transfers of the Labour Migrants to Some CIS Countries from Abroad in 2000

Country	The World Bank estimation		Official transfers (remittance) and unofficial (private) transfers estimations according to other sources	
	Total, million Us Dollars	The share in the Gross National Product of the country,%	Total, million Us Dollars	The share in the Gross National Product of the country,%
Russia***	740,0	0,2		••••
Armenia	15,0	0,8	300,0	8,0-9,0
Azerbaijan	57,0	1,1 =	•••	
Georgia	95,0	3,1		
Moldova	3,0	0,3	150,0-170,0	4,3-4,8
Kazakhstan	64,0	0,3		
Kyrgyzstan	2,0	0,2		

Notes: * - the data of The Central Bank of Armenia; ** -the data of The Strategic Research and Reform Center of the Republic of Moldova; *** - the data of The Bank of Russia (the results of 2002).

The Basic Directions of the Migration Policy in the Russian Federation at the Present Stage:

• -		8
	* II	

International Migration in the Russian Federation

Sergey V. Ryazantsev Leonid L. Rybakovsky

Social Demography Department of the Socio-Political Research Institute of the Russian Academy of Sciences, Moscow

> <u>www.ispr.ru</u> E-mail: riazan@mail.ru